#### California Statewide Local Streets & Roads Needs Assessment – Impacts of Gas Tax Decline

Assembly & Senate Transportation Committees Informational Hearing March 3, 2025



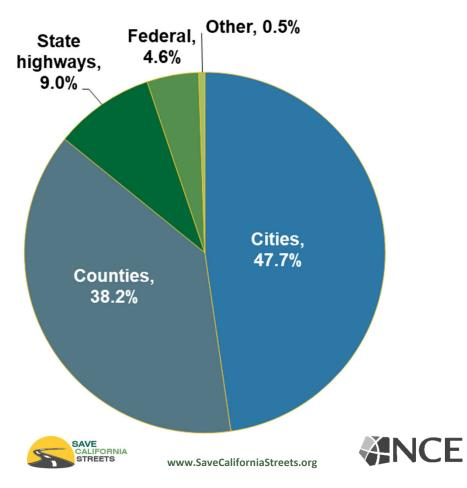


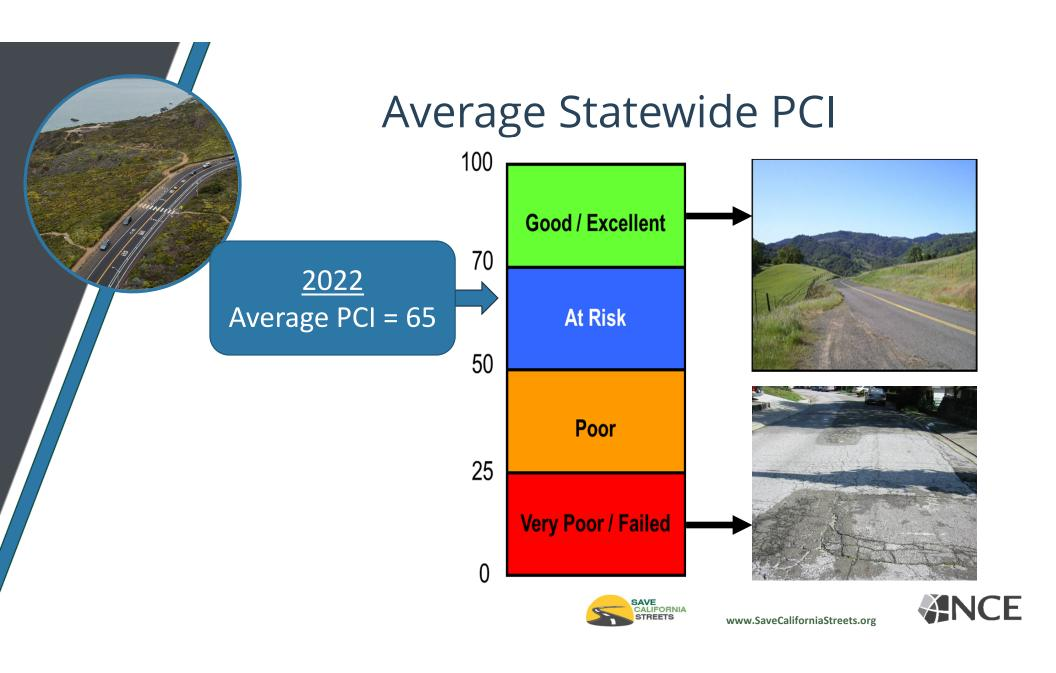






More than 85% of California's roads are owned by cities and counties. That's 144,000 centerline miles.







## It's More Than Just Roads ...
















Essential components add up to about \$27.8 billion in needs











# Impacts of Gas Tax Decline







#### Local Streets & Roads 10 Year Needs & Shortfall

Transportation Asset
Pavement
Essential Components
Active Transportation
Bridges
Totals

2022 (\$B)						
Needs		Funding		Shortfall		
\$	81.0	\$	33.6	\$	(47.4)	
\$	27.8	\$	16.4	\$	(22.6)	
\$	11.2					
\$	7.2	\$	2.9	\$	(4.3)	
\$	127.2	\$	52.9	\$	(74.3)	

Gas Tax decline estimated \$12.4B Essentially erases SB 1 gains





# What Happens If Gas Tax Declines?



Roads will get worse

One third will be poor/failed. Less than half will be in good condition.



Bridges will get worse or fail

Almost 5,000 bridges (40%) will be in poor condition.

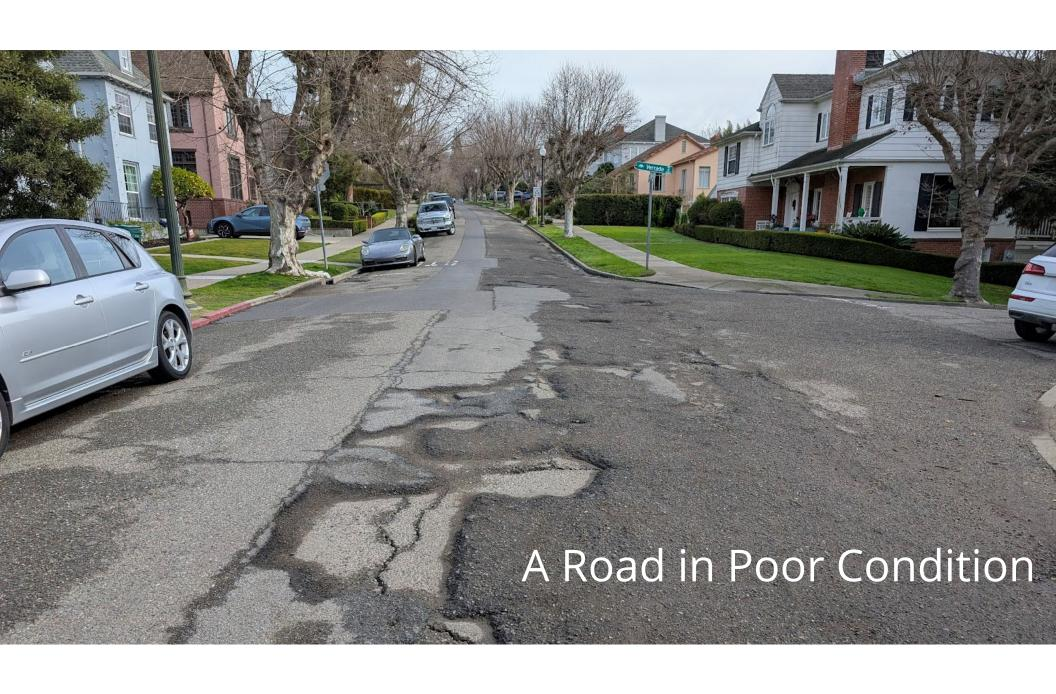


**Essential Components** 

Safety, storm drains, active transportation, complete streets etc. will be impacted







## What About Impacts of Climate Change?







#### **Wildfires**

Mosquito Fire, Placer & El Dorado Co \$60+ million in pavement related damage Perpetual Flooding (Sonoma Co) Extreme Weather Events
San Diego flooding (2024)

www.ncenet.com

#### **Questions?**

Margot Yapp, PE
President
NCE
myapp@ncenet.com

Damon Conklin Legislative Representative League of California Cities dconklin@calcities.org Mark Neuburger Legislative Representative California State Assoc of Counties mneuburger@counties.org







